

#### SRI VENKATESWARA COLLEGE (UNIVERSITY OF DELHI)

## **EVENT REPORT**

NAME OF THE EVENT: A	ADD ON COURSE	ON "HR ANALYTICS"	
DATE	DEPARTMENT	COMMITTEE/SOCIETY	COORDINATORS NAME
16 <sup>th</sup> Sep-6 <sup>th</sup> Nov, 2023	COMMERCE	ADD ON COURSE COMMITTEE	DR. MAMTA ARORA & MOHINI YADAV
TIME	VENUE	NUMBER OF PARTICIPANTS	NATURE: Outdoor/Indoor; online/offline/hybrid
10:00 A.M12:00 P.M. (Every Saturday and Sunday)	MS TEAMS	36 students	Online
FINANCIAL SUPPORT/ASSISTANCE (if any):	NA		

### **BRIEF INFORMATION ABOUT THE ACTIVITY**

TOPIC/SUBJECT OF THE ACTIVITY	ADD ON COURSE ON "HR ANALYTICS"
OBJECTIVES	The objective was to provide a course on HR Analytics as the landscape
	of business and employment continues to evolve, the integration of
	data-driven decision-making in human resources has been increasingly
	essential.
METHODOLOGY	The syllabus was designed with the help of expert and online classes
	were held on MS Teams platform.
INVITED SPEAKERS	Dr. Sunil Budhiraja, Assistant professor in School of Management and
WITH AFFLIATION	Labour Studies, Tata Institute of Social Sciences (Mumbai Campus).
DETAILS	
(IF ANY)	

OUTCOMES	The enrolled students learnt about Analytical Foundations of HR Measurement, HR Metrics, Descriptive statistics, LAMP Framework for HR Analytics, Designing and administering a pulse survey, HR Analytics for Training and Development, Analytical specific to Performance Management – Application of regression analysis, Analytical specific to Recruitment and Selection Data Visualization using Power BI, Creating reports and HR dashboards using Power BI, SPSS.

## **PROOFS & DOCUMENTS ATTACHED (Tick mark the proofs attached):**

1	2	3	4	5
Notice &	Number of Participants &	Video clip	Photos	Feedback Form &
Letters	Name of participants		$\checkmark$	analysis
✓	✓			✓
6	7	8	9	10
News clip	Sample Copy of the	Posters/	Event report	Any other document
with details	Certificate	Invites	Attested by	
	$\checkmark$	✓	Event	
			Coordinator &	
			IQAC	
			Coordinator	
			$\checkmark$	

IQAC Document No: IQAC/SVC/2023-24/COM/04	Criterion No: III, V
Departmental file No: COMMERCE/2023-24/ADDON	IQAC file No: SVC/2023-24

NAME OF TEACHER & SIGNATURE	NAME OF HEAD/ COMMITTEE INCHARGE & SIGNATURE	IQAC COORDINATOR (SEAL & SIGNATURE)
Mrs. Mohini Yadav	Dr. Mamta Arora	
Wirs. Wiolinii Tadav	Di. Mainta Afora	

## For Reference

Criterion I	Curricular Aspects (planning	Criterion	Student Support & Progression
	& Implementation)	V	
Criterion II	Teaching Learning &	Criterion	Governance
	Evaluation	VI	
Criterion III	Research, Innovations &	Criterion	Institutional Values & Best
	Extension	VII	Practices
Criterion IV	Learning Resources and		
	Infrastructure		

# **HR** Analytics

## (Add - On Course Report)

# 16<sup>th</sup> September, 2023 – 6<sup>th</sup> November, 2023

By:

Addon Course Committee

Department of Commerce

Sri Venkateswara College

#### ACKNOWLEDGEMENT

We consider it a great privilege to be a part of this prestigious institution Sri Venkateswara College. Not only academically but the college has always excelled in all the fields and it feels extremely great to be a part of one such initiative. We would like to express our special gratitude to our ex-principal madam, **Prof. C. Sheela Reddy** and current acting principal, **Prof. K. Chandramani Singh,** for fostering great values in the college environment and inspiring us to do new things.

We are also very grateful to the resource persons **Dr. Sunil Budhiraja**, Assistant professor in School of **Management and Labour Studies**, **Tata Institute of Social Sciences** (**Mumbai Campus**), for taking time from his busy schedule to enlighten our students with his expertise.

We also thank **Dr. Mamta Arora, TIC of commerce department** for always keeping our morale high and guiding us from time to time. Special mention goes to our team members, **Mr. Aashish Jain, Mrs. Antima Sharma, Dr. Neha Singhal, Mr. Ajit Singh and Dr. Neetu Kushwaha**, who played a vital role in the fruitful completion of the course.

Last but not the least, a special thanks to all administrative, accounting and ICT department for their cooperation throughout this insightful journey.

Dr. Mamta Arora

Mrs. Mohini Yadav

(Course Convener)

#### **INTRODUCTION**

The simple moto of our addon course committee is to create high impact, hands on experiences that prepare students for meaningful and productive careers. With the huge success of the previous add-on courses on Entrepreneurship, Digital Marketing and Data Analytics with Advance excel, we are delighted to start the new add-on course on HR Analytics in this session. As the landscape of business and employment continues to evolve, the integration of data-driven decision-making in human resources has been increasingly essential.

The **Department of Commerce, Sri Venkateswara College**, under the able guidance of our Acting Principal, Prof. (**Dr.**) **K C Singh** understood the need of the hour and therefore took the initiative of starting a new add – course on 'HR Analytics' for the students. This course aimed at training the students to use employee-related data and analytical processes to improve HR performance level and employee retention.

#### **Expected Learning outcomes**

The students who took up this course learnt:

- To collect and analyse past data for identifying underlying causes and trends in employee attrition
- To collate data regarding HR productivity and engagement
- To understand new employee behaviour through data analysis
- To draw insights out of the data and report the findings to the management
- To correlate various types of data and understand the patterns behind important concerns such as low employee performance, compensation revision, etc.
- To create predictive models for better understanding employee behaviour, employee performance, etc.
- To develop HR strategies and make decisions to improve the overall performance and employee satisfaction level.

#### **Course Duration**

This was a 15 weeks course with a 30-hour duration which started on 16<sup>th</sup> September, 2023 and ended on 6<sup>th</sup> November, 2023. The classes were held on Saturdays and Sundays.

Thirty-six students from different courses of different colleges of University of Delhi enrolled for the course. Students were from different courses like BA Programme, B.Sc. Biochemistry (Hons), B.Com (Hons), B.Com, B.A (Vocational Studies) Human Resource Management and B.Sc. Statistics (Hons). The students were from following colleges:

- 1. Sri Venkateswara College, University of Delhi (23)
- 2. College of Vocational Studies, University of Delhi (3)
- 3. Maharaja Agrasen Institute of Management Studies, GGSIPU (1)
- 4. Atal Bihari Vajpayee School Of Management and Entrepreneurship, JNU, New Delhi (1)
- 5. Delhi School of Professional Studies and Research (1)
- 6. IMS Noida (1)
- 7. Indraprastha College for Women, University of Delhi (1)
- 8. Institute of Management and Studies (1)
- 9. Motilal Nehru College, University of Delhi (1)
- 10. Shaheed Bhagat Singh College, University of Delhi (1)
- 11. Sri Guru Gobind Singh College of Commerce, University of Delhi (1)
- 12. Vivekananda College, University of Delhi (1)

#### **TEAM BEHIND THE COURSE**

#### **COURSE CONVENERS**



Dr. Mamta Arora Associate Professor TIC, Commerce Department, SVC



Mrs. Mohini Yadav Assistant Professor Commerce Department, SVC

#### **TEAM MEMBERS**



Mr. Aashish Jain, Assistant professor, Commerce Department, SVC




Mrs. Antima Sharma, Assistant professor, Commerce Department, SVC



Dr. Neha Singhal, Assistant professor, Commerce Department, SVC



professor, Commerce Department, SVC



Dr. Neetu Kushwaha, Assistant professor, Commerce Department, SVC

The journey of this add-on course on HR Analytics right from idea inception to materialization, would not have been possible without the collective initiative taken by the team conveners and its members, in terms of creativity, techno-savvy skills, diligence and patience. **Dr. Mamta Arora**, the Teacher-in-Charge/ Convenor who has always supported new initiative and creative ideas of the Department colleagues. She has added another feather in her cap by supporting the idea of offering this course. The course began at the initiative of **Mrs. Mohini Yadav** who was fully supported by **Dr. Mamta Arora**. **Dr. Neha Singhal** (Assistant Professor), **Mr. Aashish Jain** (Assistant Professor), **Mrs. Antima Sharma** (Assistant Professor), **Mr. Ajit Singh** (Assistant Professor) and **Dr. Neetu Kushwaha** (Assistant Professor) also deserve a special mention for their valuable inputs and untiring efforts for the successful completion of this program.

#### **RESOURCE PERSONS**



Dr Sunil Budhiraja Assistant Professor Mumbai Campus, Centre for Social & Organisational Leadership, School of Management and Labour Studies, Tata Institute of Social Sciences (TISS)

Dr. Sunil Budhiraja is an Assistant Professor at the School of Management and Labour Studies at the Tata Institute of Social Sciences (TISS). He is a science graduate and MBA with specialization in Human Resource Management. He is a doctorate from Panjab University Chandigarh. He possesses an overall experience of 17 years in teaching, training, research, and consulting. He has served reputed academic institutes, including IIM Ahmedabad and Symbiosis International University, and has been a resource person for numerous research workshops and management development programs. His core interest areas include Research Methods, Change Management, and Performance Management. He is capable of performing both qualitative and quantitative research. Regarding research outcomes, he has more than 20 publications in world-class academic journals, including Personnel Review, International Journal of Manpower, Employee Relations, and IIMB Management Review. He has completed a research project with the University of Helsinki, Finland. He has delivered executive development programs for large private companies and several government organisations.

#### SYLLABUS AND STRUCTURE OF THE COURSE

The Course covers the following topics:

## **COURSE CONTENTS (28 teaching hours + 2 hours assessment)**

S.No	Торіс	No. of hours
1	Analytical Foundations of HR Measurement	2
2	Types of HR Metrics	2
3	Descriptive statistics; choosing the right descriptive statistics for various types of variables/ problems/HR metrics (USE of Dummy Data)	2
4	LAMP Framework for HR Analytics 2	2
5	Designing and administering a pulse survey	2
6	HR Analytics for Training and Development – Application of Hypothesis testing and parametric tests. (USE of Dummy Data)	4
7	Analytical specific to Performance Management – Application of regression analysis. (USE of Dummy Data)	4
8	Analytical specific to Recruitment and Selection – Application of logistics	4
9	regression analysis. (USE of Dummy Data) Data Visualization using Power BI. (USE of Dummy Data)	4
10	Creating reports and HR dashboards using Power BI	2
		28 Hours course

Continuous assessment was taken by the resource person. 2 quiz of 10 marks each and final assessment of 80 marks covering the entire course, adding up to a total of 100 marks.

#### STRUCTURE OF THE COURSE: The total course duration is 30 hours including:

- Teaching: 28 hours
- Assessment: 2 hours

## **INAUGURAL CEREMONY: 16<sup>TH</sup> SEPTEMBER 2023**

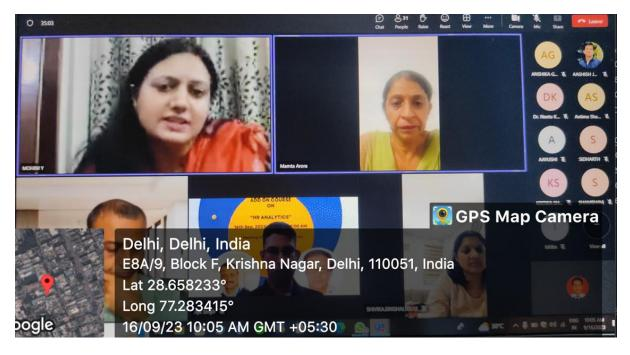
Platform: MS Teams Time: 10:00 a.m. to 10:30 a.m. Link: <u>https://shorturl.at/mpH37</u>

The Inaugural Ceremony of the *"HR Analytics"*, Add on Course was held on 16th September 2023 at 10:00 a.m. on the Microsoft Teams Platform. The students from various colleges showed great interest with 36 students successfully registering and continuing the Add on Course. The Department of Commerce faculty were given E-card invitation for attending the session. The Inaugural began with Ms. Mohini Yadav, Convener, Add on Course Committee, welcoming the audience and introducing them to the resource person. She then invited Dr. Mamta Arora, Teacher-in-Charge & Convener, Department of Commerce, SVC who congratulated the add-on

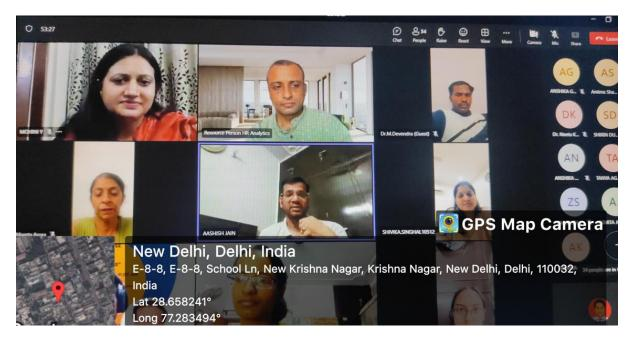
audience and introducing them to the resource person. She then invited Dr. Mamta Arora, Teacher-in-Charge & Convener, Department of Commerce, SVC who congratulated the add-on course committee for initiating courses like this which is highly in demand from graduate students these days. Then, Ms. Mohini Yadav asked the resource person, Dr. Sunil Budhiraja to address the gathering. The resource person then introduced the participants about the course outline and also shed light on the need and importance of the data in today's dynamically growing digital era. He shared how students and even faculty can benefit from the course design. He also extended his best wishes for the successful completion of this add-on-course. At the end Mr. Aashish Jain proposed the vote of thanks and expressed heartfelt gratitude to all. Prof. (Dr.) K. Chandramani Singh, Acting Principal, SVC, was not able to join the session due to unavoidable circumstances. Nevertheless, the inaugural session concluded successfully with the efforts of Dr. Neha Singhal, Mr. Aashish Jain, Ms. Antima Sharma, Mr. Ajit Singh and Dr. Neetu Kushwaha. (Organising Committee).



#### (Inauguration invite)



(Ms. Mohini Yadav welcoming the gathering)



(Mr. Aashish Jain proposing the vote of thanks)

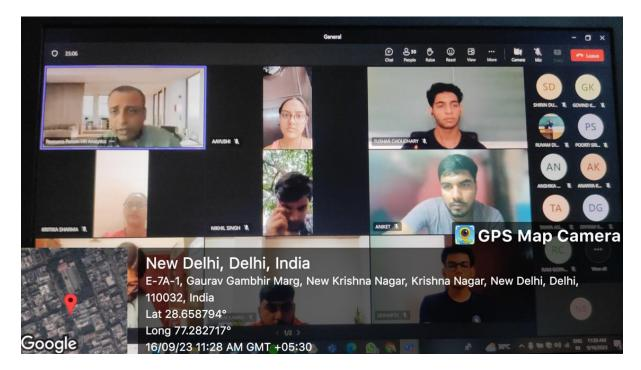
#### **DAY-WISE REPORTS**

#### Day 1: SESSION 1 & 2: 16<sup>th</sup> September, Saturday

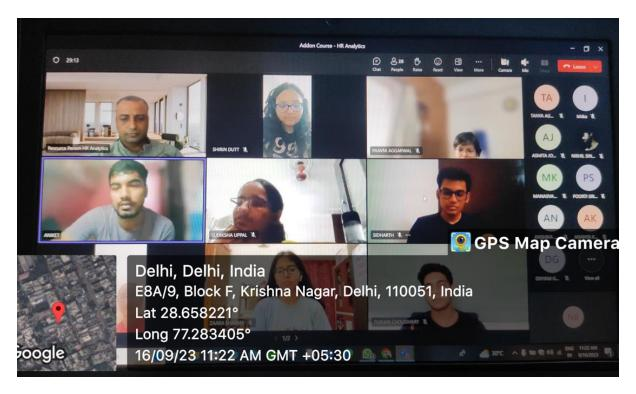
#### Time: 11:00 A.M.-1:00 P.M.

#### Link for the session: <a href="https://shorturl.at/mpH37">https://shorturl.at/mpH37</a>

The first session of the ADDON Course was held on 16<sup>th</sup> September, 2023 after the inaugural ceremony. The session started at 11:00 a.m and continued till 1:00 p.m. It started with the introduction the resource person. This was followed by the introduction of students, they also talked about why they joined this course. The session focussed on the course design, objectives of the course, decision making, some research findings. A video was played where Narayan Murthy expressed his facts on moonlighting and had a discussion on the same. It ended with the attendance of the students.



(Dr. Sunil Budhiraja taking the sessions and introducing the basics of HR Analytics)



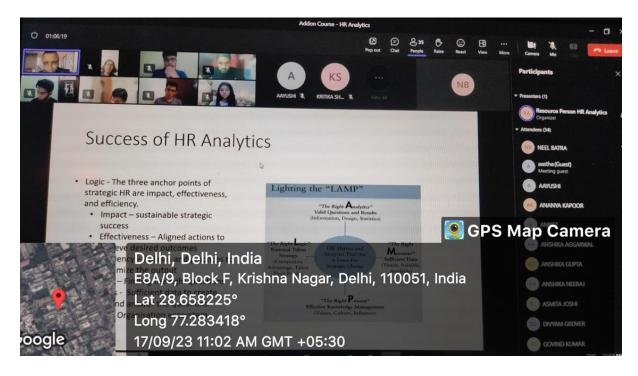
(Dr. Sunil Budhiraja answering the queries of the students)

## Day 2: SESSION 3 & 4: 17th September, Sunday

#### Time: 11:00 A.M.-1:00 P.M.

#### Link for the session: https://shorturl.at/mpH37

The second session of the ADDON Course was held on 17<sup>th</sup> September, 2023. The session started at 10:00 a.m. and continued till 12:00 p.m. It started with the quick recap of the earlier sessions. Then, there was an introduction of different concepts of HR Analytics such as Types of analysis (descriptive, diagnostic, predictive, prescriptive), burning the HR lamp, Dave Ultrich HR model, Analysis vs Analytics and types of metric in excel. This was followed by the short assignment given to students as home assignment. It ended with the attendance of the students.



(Resource Person sharing the content slide with the students)

		Meeting in "General"				· - 0 ×
O 01:57:43		R	tep out Chat People	Raise React	View More	Camera Mic
Types c	of HR/HC Me	tries			<u> </u>	
Lead Metrics	V	Lag Metrics		- 5/17		E E
- Number of rec	tract new hires deployment initiatives an-days spent in training	Number of resumes rece     % of benched employees     Performance rating on si	s due to oversta		1	
Efficiency Metrics	;	Effectiveness Metrics				Care ALC AR
-Number of leade programs	er competency assessment	- Number of leaders read	y for new roles		💽 GP	S Map Camera
	inked to customer Delhi, Delhi, I	- Revenue per customer s ndia	hare		1	SIDHARTH & View all
<b>9</b> n		, Krishna Nagar, I	Delhi, 110 nd customer sa	051, I	ndia	NB
	Long 77.28343	5°				
Google		AM GMT +05:30	<u>9</u> 2		я <sup>д</sup> 🥔 30°С	∧ 👵 100 € 44) at 1153 AM

(Resource Person recapitulating the concepts)

#### Day 3: Session 5 & 6: - 23rd September, Saturday

#### Time: 05:30 P.M. - 07:30 P.M.

#### Link for the session: <a href="https://shorturl.at/mpH37">https://shorturl.at/mpH37</a>

The third day of the ADDON Course was held on 23rd September, 2023. The session started at 05:30 P.M. and continued till 07:30 P.M. It started with the few doubts of the earlier sessions. Then, the resource person discussed the assignment given to the students in previous class. This was followed by focussing on some corporate examples who have adopted HR Analytics and the pitfalls faced in the same. A podcast was also shared with the students to listen and then the key takeaways from it were discussed. It ended with the attendance of the students.

		NEEL	ATRA View all		AS	😢 Share invite	
Fill-in	the blanks	s				Ajit Singh	R.
				07710-010		ANSHIKA NEERAJ	¥
COST	ACQUIRING	SUPPORTING	DEVELOPING	RETAINING		AJ ASMITA JOSHI	¥
TIME						DI DIVYAM GROVER	×.
QUANTITY						HP HITESH PANDEY	¥
ERROR						(ii) khushi bhupesh (Guest) Meeting guest	Å
				11111		KRIITIKA SHARMA	8
REACTION						MK MANASVANI KOUL	ß
Person HR Analytics		2 <b>2</b> 11	G 📫 O		GBP ^ •	5 * 5 1 () # ENG 2	17:49 3-09-2023
y iyperiod							
				LL ,		ot-2023 5:4	

(Resource Person taking doubts of the previous session)

				0	0								
				Meeting in	"General"								
0 💿 53:0	94			۵		824	6	98		1. 200			- 🗆 x
				Pop out	Chat	People		Nect View	More	Camera	Mic		• Leave
				U				AS		Participa	nts		×
			SUDIKS	IA UPP View all							6 S	hare invit	e
1.0	Fill_in	the blanks				118				-	LBATRA		×
	1 111-11	i the blanks	5							-	IL SINGH		ž
		ACQUIRING	SUPPORTING	DEVELOPING	RE	TAINING	-			-	a Ghosh		A A
	COST	Cost per hire	Cost of assistance programs	Cost per trainee/ training hour		of turnove					NI AGGA	Diaras	
	TIME	Time to fill a vacancy	Time to respond to employee queries	Number of training days		e tenure/				-	RTI SRIVA		2
	QUANTITY	Number hired	Number of queries handled	Number of people	1	of service				-			8
	ERROR	Performance rating of new hire	Number of	trained Skills acquired	Employe	es' readin					IBHAVI		x
	REACTION	Employee experience	errors (%age) Employee	Trainee Response	-	change er reason				-			On hold
Resource Person H		of the process	Satisfaction	mainee Response	TUTTOV			ant	20	-		1.2	
	here to sear	ch 🗖		- 46	111111		C Haze	pepu	-20	23	0:2		4 pm tor 4
1				U									ewari
				DØL	L.				G	Irda	on		vision
									a	anga			yana
												Teal	yana

(Resource Person discussing the assignment)

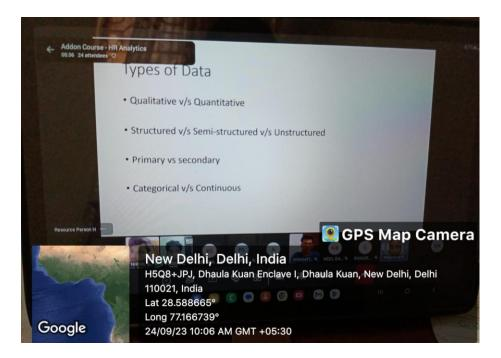
#### Day 4: SESSION 7 & 8 - 24<sup>th</sup> September, Sunday

#### Time: 10:00 A.M. - 12:00 P.M.

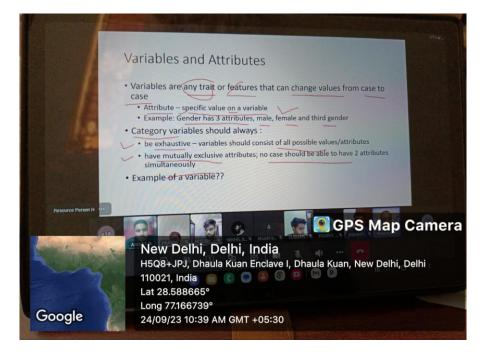
#### Link for the session: <a href="https://shorturl.at/mpH37">https://shorturl.at/mpH37</a>

The fourth day of the ADDON Course was held on 24<sup>th</sup> September 2023. The session started sharp at 10:00 A.M. and continued till 12:00 noon. The session started with a revision of previous topics and clearing of doubts of the students. Then, the resource person carried forward the session with the types of data, the difference between data, information, knowledge & wisdom, and variables & attributes. The resource person also taught students about translating a business problem issue into a research problem and how one can break the problems into variables. Afterwards, the students were given 5 minutes time to brainstorm on the possible reasons for employee turnover. The session ended with a discussion on the type of scale and an activity to create statements for measuring employee satisfaction using all types of scales. At last, the

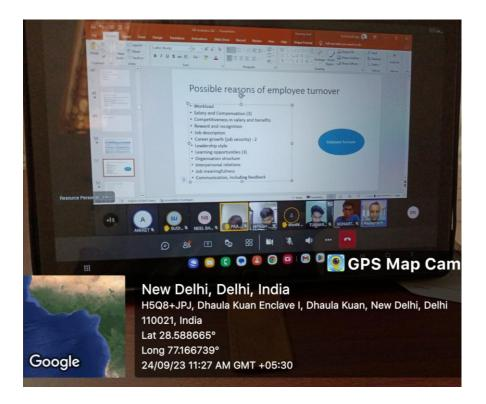
resource person informed students about the upcoming quiz for assessment which will take place in the next session and also provided them with the required study material which will help students to prepare for the assessment.



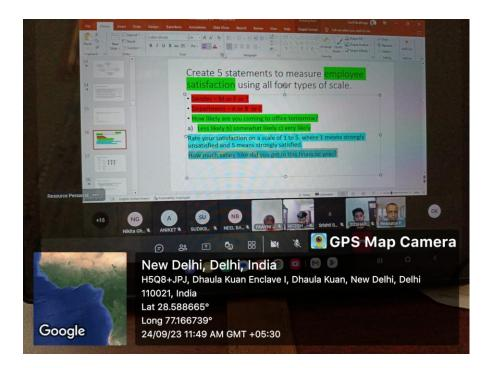
(Resource person discussing types of data)



(Resource person discussing about variables and attributes)



(Brainstroming session)



(Activity given by resource person)

#### Day 5: Session 9 & 10: - 30th September, Saturday

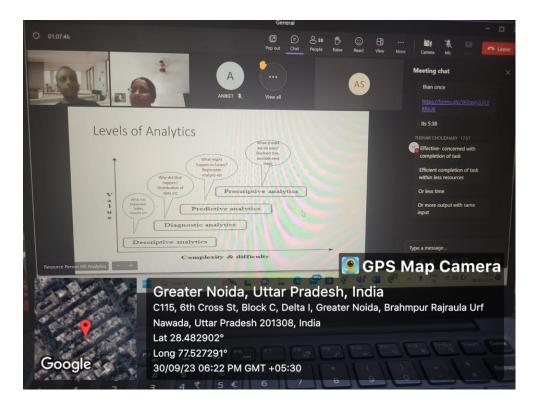
#### Time: 05:30 P.M. - 07:30 P.M.

#### Link for the session: <a href="https://shorturl.at/mpH37">https://shorturl.at/mpH37</a>

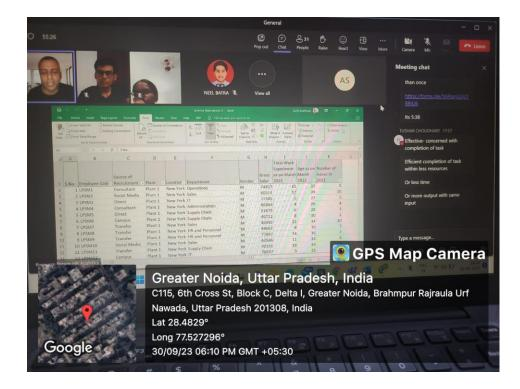
The fifth day of the ADDON Course was held on 30<sup>th</sup> September 2023. The session started at 5:30 p.m. and continued till 7:30 p.m. At starting resource person addressed queries of the previous session. Later, resource person assigned a quiz to the students. In quiz 10 questions were assigned, each question carries one mark. This quiz was a part of the final assessment. Here is the link of the quiz: <u>https://forms.gle/YAPqsrj2UjLYRRiU6</u>. Following this, a dummy data file shared by the resource person. Continuing the session, the resource person explained the difference between effectiveness and efficiency. This session focused on introduction to MS Excel for descriptive statistics, data cleaning, coding, and processing. Resource person also explained various types of data analysis e.g., univariate analysis, bivariate analysis, and multivariate analysis. Afterwards, resource person taught data preparation process and demonstrated how to calculate the descriptive statistics in MS excel. A concise explanation on mean, median, mode, kurtosis, standard deviation, standard error, and skewness was also given. The session ended with the attendance of the students.



(Resource person answering the doubts of the students)



(Resource person discussing about level of analytics)



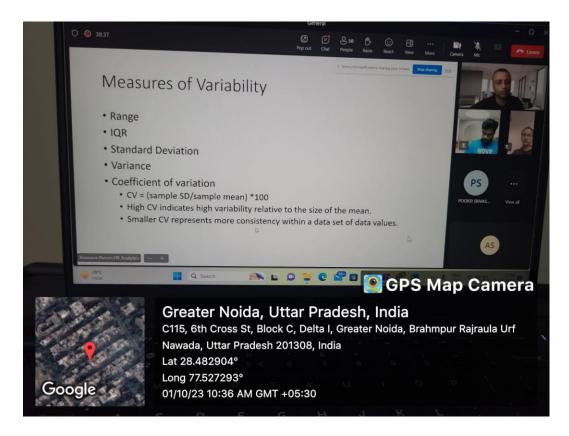
(Resource person explaining data preparation process)

#### Day 6: Session 11 & 12: - 1<sup>st</sup> October, Sunday

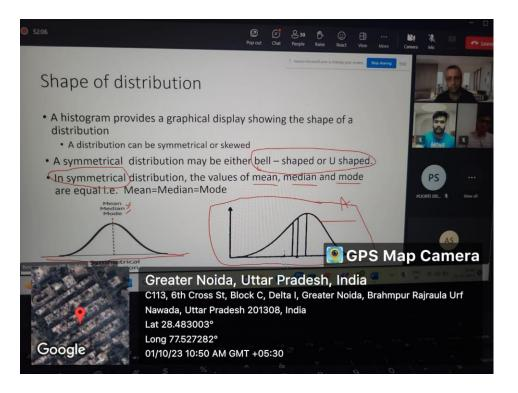
#### Time: 10 A.M. – 12:00 P.M.

#### Link for the session: <a href="https://shorturl.at/grzLS">https://shorturl.at/grzLS</a>

The session started at 10:00 a.m. and continued till 12:00 p.m. At starting resource person gave a quick recap of earlier session and answered the doubts of the students. This session focuses on measures of variability. A detailed explanations on standard deviation, standard error, inter quartile range, coefficient of variation, and outliers was given. Resource person also explained the concept of bar graph & histogram, and difference between the two charts. Continuing the session resource person gave a detailed description on the shape of distribution and explained the concept of normal distribution, positive skewness, and negative skewness. Later, resource person explained how to create a box plot in excel to identify the outliers in the data. At the end resource person demonstrated creation of pivot table in excel. The session ended with the attendance of the students.



(Topic of Session: Measures of Variability)



#### (Resource person sharing the content slides with the students)



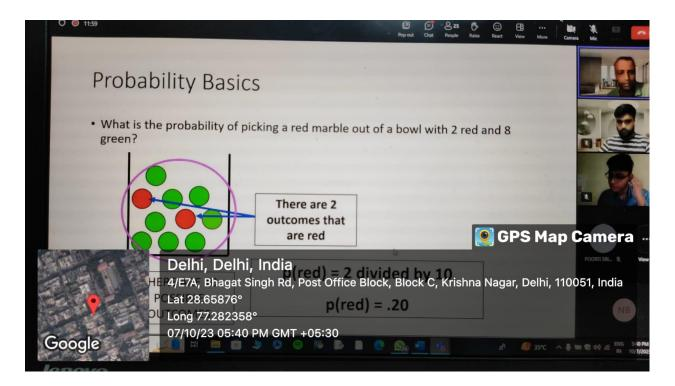
(Resource person demonstrating creation of pivot table in excel)

## Day 7: Session 13 & 14: - 7th October, Saturday

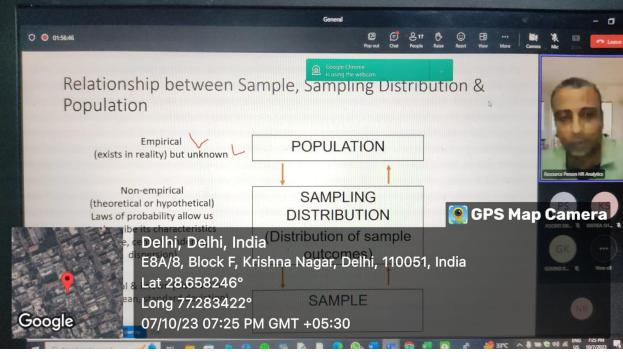
#### Time: 5:30 P.M. - 7:30 P.M.

#### Link for the session: <a href="https://shorturl.at/grzLS">https://shorturl.at/grzLS</a>

The sessions of the seventh day of the Add-on course were held on October 7th, 2023. The session started at 05:30 P.M. and continued till 07:30 P.M. It started with a few doubts from the earlier sessions and a recapitulation of the concepts taught in the previous class. This was followed by the concepts of Probability Distribution and Z Score which were the topics of the day. The resource person started with the basics of probability and then moved on to fundamental principles and types of distributions. He also compared binomial and poisson distribution and talked about the importance of Z score in analytics. He also employed the use of MS Excel to illustrate the concepts and use of formulas when and where required. The session ended with the attendance of the students.



#### (Resource person discussing the basics of probability)



(Resource person addressing doubts at the end)

Day 8: Session 15 & 16: - 8<sup>th</sup> October, Sunday

Time: 10 A.M. – 12:00 P.M.

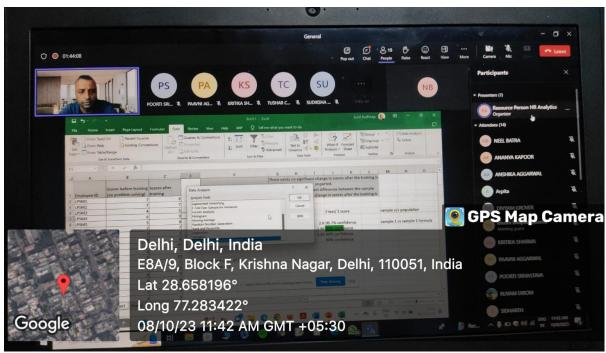
Link for the session: <u>https://shorturl.at/grzLS</u>

The eighth day of the Addon course was on October 8<sup>th</sup>, 2023. The session started at 10:00 a.m. and continued till 12:00 noon. It started with the revision of the concepts taught in the previous class which was then followed by the concepts of Hypothesis testing and Application of t-test which were the topics of the day. The resource person started with a flow diagram explaining the hypothesis formulation and testing process in detail. He then moved to the application of t-test for training effectiveness and compared it with z-test taught previously. The resource person also gave a few numerical to the students for practice and discussed them. He also employed the use of MS Excel to illustrate the concepts and use of formulas when and where required. Before ending the session, the resource person shared the content slides and dummy data with the

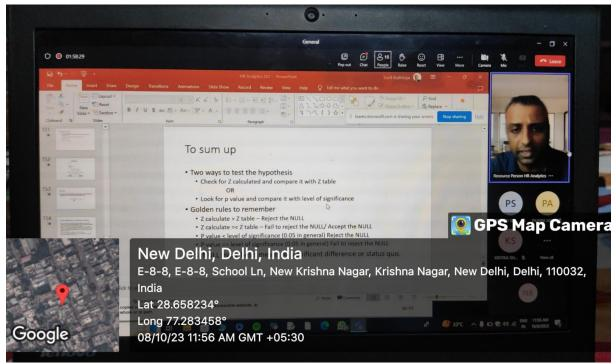
students and also told them to revise the concepts taught for a small assessment in the next session. Finally, the session ended with the attendance of the students.

0 0 24:01 Ø 817 6 TRichard I. Levin - Statist \$ Edit Con pools Q B 4 0 Q 0 estimate? If not, what can we estimate using this sample Worked-Out Answers to Self-Check Exercises 0) 四 SC 7-1  $\sum x^2 = 2003.65$   $\sum x = 128.5$  n = 90 ս CHAPTER 1 Introduction  $\overline{x} = \frac{\sum x}{n} = \frac{128.5}{9} = 14.2778$  thousands of people CHAPTER 2 Grouping and Displaying Data to Convey Meaning: Tables and Grap 2 88  $s^{2} = \frac{1}{n-1} (\sum x^{2} - n\overline{x}^{2}) = \frac{2003.65 - 9(14.2778)^{2}}{2}$ e, CHAPTER 3 Measures of Ce = 21.119 (1,000s of people)<sup>2</sup> [A] Tendency and Dispersio Frequency Distributions SC 7-2 (a)  $\overline{x} = \frac{\Sigma x}{n} = \frac{242.7}{12} = 20.225$  minutes (b) The population of times recorded in the OPTB. (c) No, it cannot Because every delivery time over 30 minutes is recorded as 30 mm of these will consistently underestimate the average of the delivery mine. QL. CHAPTER 4 Probability ctory Ideas CHAPTER 5 Probability Di CHAPTER 6 Same • **GPS Map Camera** 7.3 INTERVAL ESTIMATES: BASIC CONCEPTS Sampling Distrib New Delhi, Delhi, India E-8-8, E-8-8, School Ln, New Krishna Nagar, Krishna Nagar, New Delhi, Delhi, 110032, India Lat 28.658246° Long 77.283507° ooale 08/10/23 10:22 AM GMT +05:30

(Resource person discussing numerical questions)



(Resource person using excel to teach application of formulas)



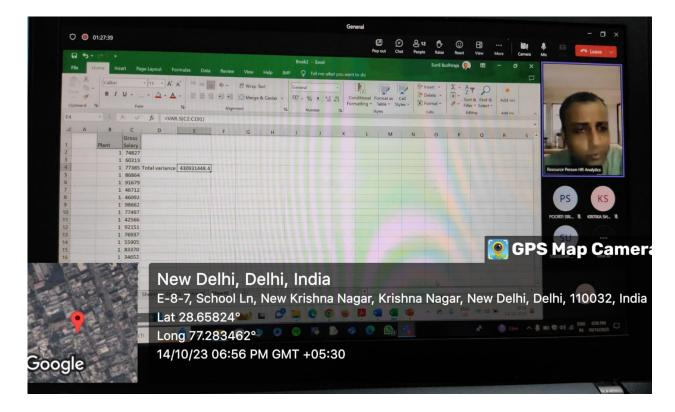
(Resource person ending the session with a summary)

#### Day 9: Session 17 & 18: - 14th October, Saturday

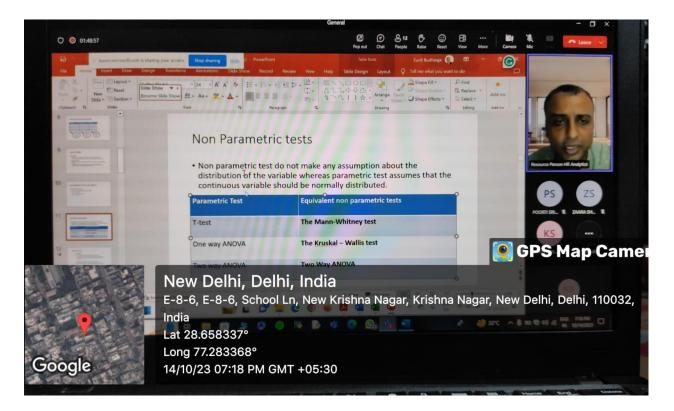
#### Time: 05:30 P.M. – 07:30 P.M.

#### Link for the session: <a href="https://shorturl.at/grzLS">https://shorturl.at/grzLS</a>

The ninth day of the add-on course was held on October 14<sup>th</sup>, 2023. The session started at 05:30 P.M. and continued till 07:30 P.M. It started with the revision of the concepts taught in the previous class which was then followed by the concepts of HR Application of t-test and ANOVA which were the topics of the day. The resource person started with the basic concepts of variance and subsequently moved to advance concepts. He also discussed a few practical examples and questions with the students for practice and also employed the use of MS Excel to illustrate the concepts and use of t-test and ANOVA for data analysis (when and where required). Before ending the session, the resource person shared the content slides and dummy data with the students for their practice after the class. Finally, the session ended with the attendance of the students.



#### (Resource person discussing the basic concepts)



(Resource person sharing content slides with the students)

									Ge	neral										
(		01:53:29									Ē	0 12	ሲ	0	ß					- 0
	5.									Pop out	Chat	People	Raise	React	View	More	Camera	X	•	Leave V
		ii tear	ns.microsoft.e	com is sharing	your screen.		Hide	Book2 - Ex	cel				Sunil Budhi		-		Canifela	MIC		
	File H	Home Ins	ert Page	Layout For	rmulas Data	Review	View Help JN		ne what you want				Sum Buan	raja 📢	LED	- (	o x		Sec. of Lot	
	* *	Calibri		11 - A A	:==	-			in this you want				a dente							
P	arte -	B /			-		Wrap Text	General	•			and Inse		E - AT	0			-	-	
		B /	<b>u</b> - <u>H</u> .	- <u>A</u> - <u>A</u>	• 1011 1011		Merge & Center 👻	• % ,		inditional Format	as Cell	計 Delt		Sort	& Find &	Add-ins		1	-	2
C	lipboard	12	Font		E .	Alignment	5	Number	For	matting * Table *	<ul> <li>Styles *</li> </ul>	E Forr			* Select *					-
M	16	. 1 1	XV	fx 0.133	356157894913							I Cel	5	Editio	ng	Add-ins			-	
1	Δ	R	C	D	r														1	100
1		Delhi	Mumbai	Newyork Sy	dney Singapi	G	Н	1	JK	L	M	N	0	Р	Q	R	S		100	1000
2		8	4	5	4	8														. H.
3		8	9	10	9	7	Anova: Single Fa	ctor												
4		5	5	5	6	1														
6		10	3	4	8	2	SUMMARY											Resou	rce Person HR A	Analytics
7		2	0	2	4	6	Delhi	Count	Sum Average 344 9.0526	e Variance 32 140,1053										
8		1	9	10	4	7	Mumbai	31		35 78.39785										
9		3	8	7	5	6	Newyork	20		6.365789									PS	ZS
10		10	7	7	9	5	Sydney	65	379 5.83076 224 6.2222				11111-17	the state of the			-			
12		1	5	9	3	4	Singapore	30	224 0.2222	12,80349					CD	e			ame	ZAARA SH_
13		8	10	5	4	10									UP	21	"a	5 66	ante	16
A HE TIN	A Mate	A TOTAL	STATISTICS.		9	6	ANOVA												SH	
	E	3		N	AW De	alhi	Delhi,	India	df M5	F P.	value	F crit							50	
	- 2013																		INSHA T	Vine all
1.3		S. Ser.	ac	1E-	8-8, E-8	3-8, S	chool Ln,	New K	rishna I	Nagar, k	<b>(rish</b>	na Na	agar,	, Nev	v De	elhi, C	Delhi	, 110	032,	
1.20		1		6 4		1	Total	7501.079	189	• •										
Sec.				In	dia	3														
C - 2	1 Contraction	VAR			+ 28 65	22360		et9 Sheet10											NI	
1000		a file	A. C.	2															IN IN	•
		Strick .	The 1	Lo	ong 77.28	33507	-	-	-	-	-		-			tur.	19:22 01			
Go	poq	0	the state				PM GMT	. 05.20	00		-	- î				14-1	0-2023			
	-9	AL- 14 1941	Carlos and	14	/10/23 (	J7.22		+05:30		6						22		8 in 1	(1) ( ENG	7:22 PM
Real States	2	peticit a	Scaren			-					231								114	

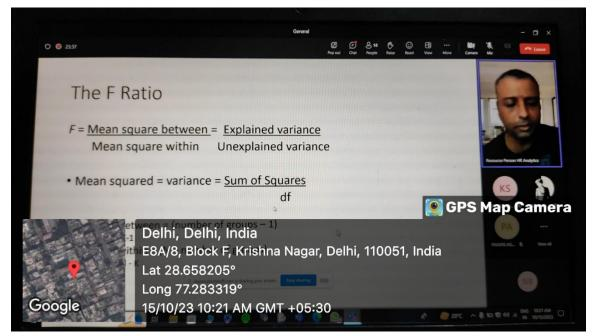
(Resource person showing use of excel for data analysis)

## Day 10: Session 19 & 20: - 15th October, Sunday

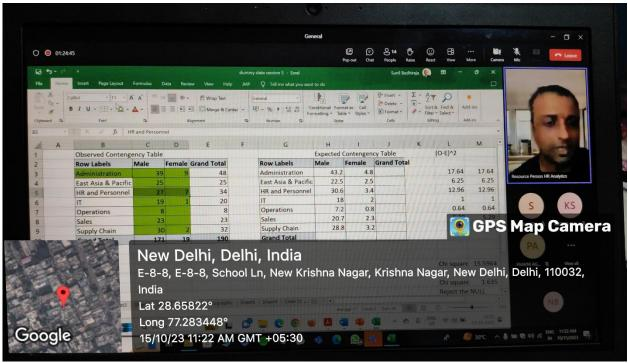
#### Time: 10:00 A.M. – 12:00 P.M.

#### Link for the session: <a href="https://shorturl.at/grzLS">https://shorturl.at/grzLS</a>

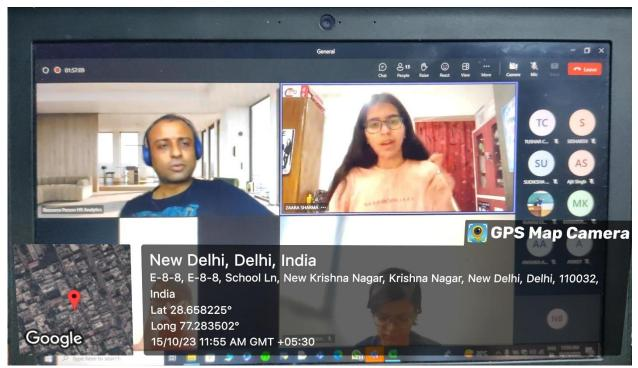
The tenth day of the ADDON Course was held on October 15<sup>th</sup>, 2023. The session started at 10:00 A.M. and continued till 12:00 NOON. It started with a short assessment in the form of quiz from the previous four sessions. The link for the quiz is <u>https://forms.gle/zK3Ekf2wHZnkYp2u8</u>. After the assessment, the questions asked were discussed, which was then followed by the revision and doubts of the concepts taught in the previous class. The resource person then began with the concepts of Chi Square Testing. The resource person started with the basic concepts of F ratio and subsequently moved to advance concepts. He also showed a video to the students for better clarity of the concepts. A few practical examples and questions were also discussed with the students for practice and he also employed the use of MS Excel to illustrate the practical application of the concepts taught. Before ending the session, the resource person shared the content slides and dummy data with the students for their practice after the class. Finally, the session ended with the attendance of the students.



(Resource person discussing F ratio)



(using excel for practical application)



(resource person taking up the doubts)

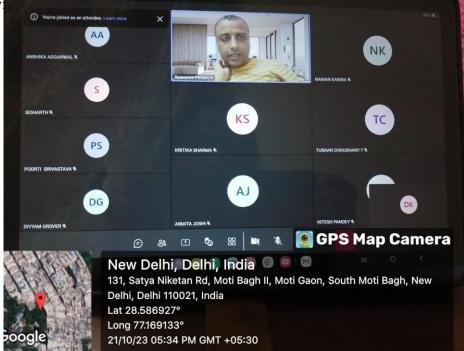
#### Day 11: Session 21 & 22: - 21st October, Saturday

#### Time: 05:30 P.M. - 07:30 P.M.

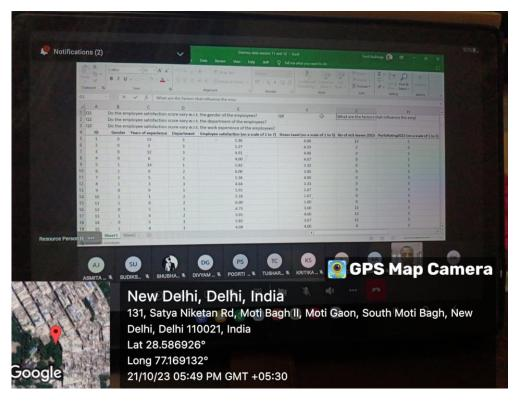
#### Link for the session: <a href="https://shorturl.at/grzLS">https://shorturl.at/grzLS</a>

The eleventh day of the Add-on course was held on 21<sup>st</sup> October, 2023, Saturday. The session started at 05:30 P.M. and continued till 07:30 P.M. The session started with clearing of doubts, where students raised their doubts regarding hypothesis testing, T-Test, Z-Test and ANOVA. Furthermore, the resource person shared dummy data with the students with the help of which he explained the labelling of qualitative variables and construct. The resource person raised a few questions from the students to make them understand various statistical tests. The same dummy data set was used during the entire session. The session carried forward with the "Introduction to Regression," where the resource person shared a YouTube video on the topic entitled "Endogeneity" and explained the difference between correlation and regression. At last, the

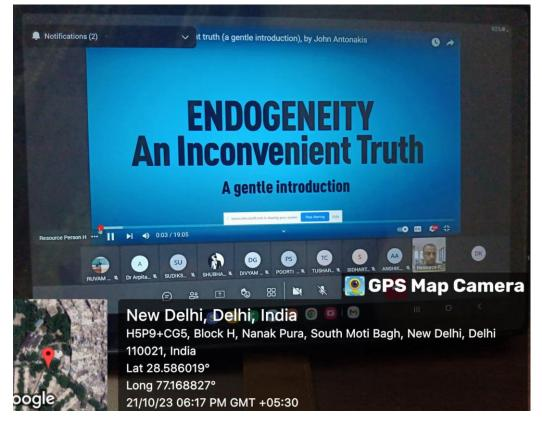
session ended w



(Resource person taking up the doubts of the students)



(Resource person explaining about the labelling of variables)



(Resource person sharing the YouTube video)



(Resource person explaining the difference between correlation and causation)

#### Day 12: Session 23 & 24: - 24th October, Tuesday

#### Time: 10:00 A.M. – 12:00 P.M.

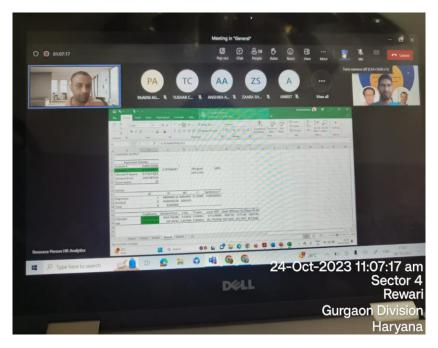
#### Link for the session: https://shorturl.at/grzLS

The 12<sup>th</sup> day of the Add-on course was held on October 24<sup>th</sup>, 2023. The session started at 10:00 a.m. and continued till 12:00 noon. The session started with questions from last topic, then followed by the revision of the concepts taught in the previous class. The resource person then began with the concepts of 7 point-likert scale, F test, slope & intercepts using ordinary least-squares method of regression. The resource person started with the basic concepts of F ratio and subsequently moved to advance concepts. He also showed example to the students for better clarity of the concepts. A few practical examples and questions were also discussed with the students for practice and he also employed the use of MS Excel to illustrate the practical

application of the concepts taught. Before ending the session, the resource person shared the content slides and dummy data with the students for their practice after the class. Finally, the session ended with the attendance of the students.



(Resource person showing excel application using dummy data)



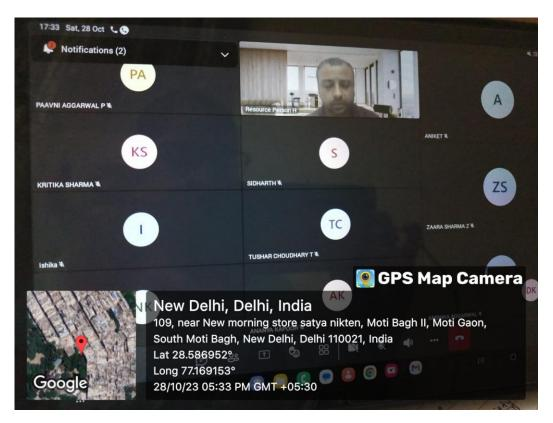
(Resource person discussing regression and correlation using least square method)

# Day 13: Session 25 & 26: - 28th October, Saturday

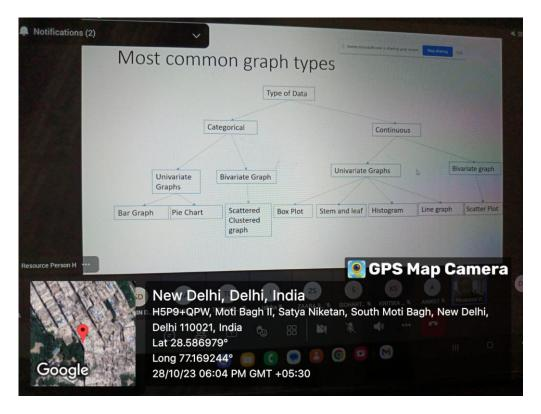
#### Time: 05:30 P.M. - 07:30 P.M.

#### Link for the session: <a href="https://shorturl.at/grzLS">https://shorturl.at/grzLS</a>

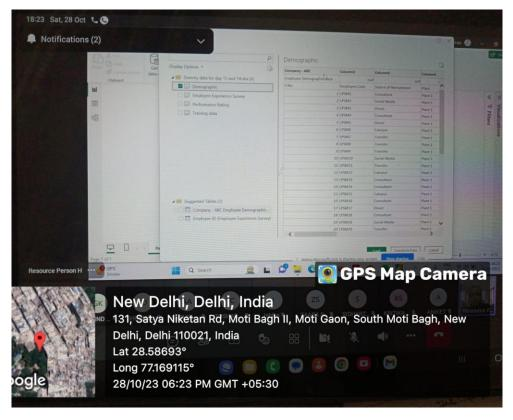
The 13<sup>th</sup> day of the Add-on course was held on October 28<sup>th</sup>, 2023. The session started at 05:30 P.M. and continued till 07:30 P.M. The session started with a glimpse of the previous class, where the resource person summarised regression and the interpretation of regression output. Furthermore, the resource person distinguished between the uses of SPSS, Power BI and MS Excel. The session carried forward with the introduction of Power BI. The resource person introduces the features and interface of the Power BI. Moreover, a dummy data set was also shared with the students, with which students were taught to import the Excel data set to Power BI. The resource person also taught about various types of charts in Power BI. At last, the session ended with a hands-on the charts available in Power BI.



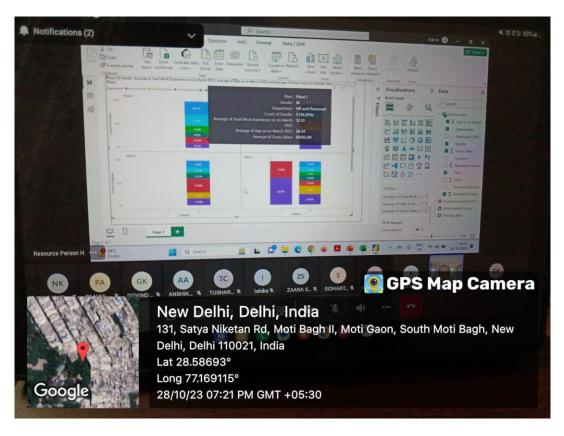
(Resource Person summarising the previous class topics)



(Resource person introducing various types of charts)



(Resource person teaching importing of data set from Excel to Power BI)



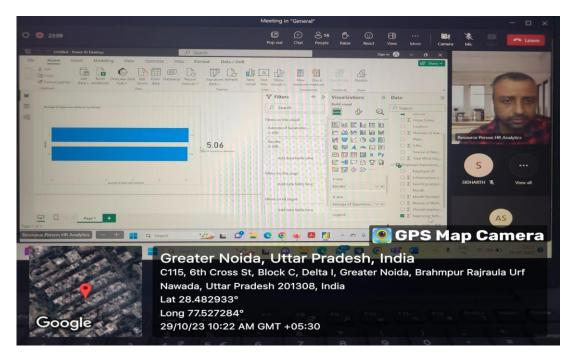
(Hands-on on charts available in Power BI)

Day 14: Session 27 & 28: - 29th October, Sunday

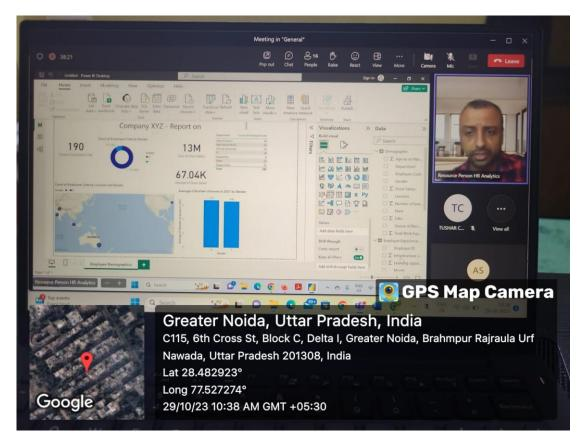
Time: 10:00 A.M. – 12:00 P.M.

## Link for the session: <u>https://shorturl.at/grzLS</u>

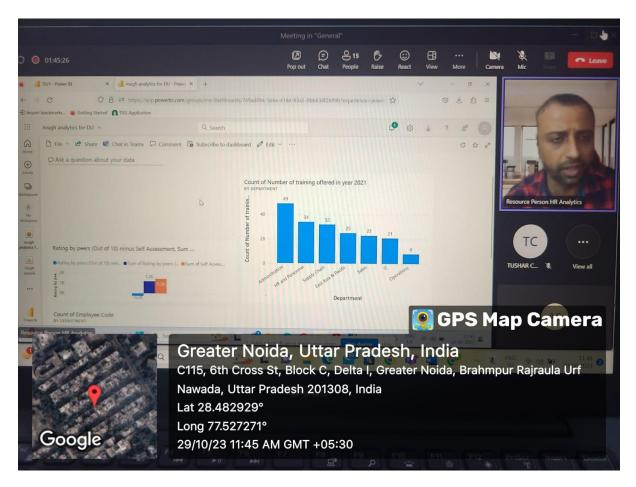
The 14<sup>th</sup> day of the Add-on course was held on October 29<sup>th</sup>, 2023. The session started at 10:00 a.m. and continued till 12:00 noon. At starting resource person gave a brief introduction of Power BI and elaborated on its features. Resource person demonstrated the steps to import the data from Excel to Power BI and how to delete the columns and rows which are not useful. Following the session resource person explained how to create the graphs and how to analyze them. Later resource person explained the steps for creating attractive reports with the help of Power BI. Following the session, the steps for adding new measures, and new columns to the data file were explained. At the end of the session creation of a dashboard was explained. It ended with the attendance of the students.



(Resource person demonstrating the steps to create the graphs in Power BI)



(Resource person explaining the steps for creation of reports)



(Resource person explaining the creation of dashboard)

## Day 15: Final Assessment: - 4th November, Saturday

#### Time: 10:00 A.M. – 12:00 P.M.

The final assessment was taken in an online mode. The resource person shared the dummy data and the questions on whatsapp group created for add-on course. The pattern of the exam was 4 questions of 20 marks each with the following instructions:

Q1. Theoretical question with descriptive answer.

Q2. Hypothesis testing using excel sheet data.

Q3 and Q4. Data modelling and designing report using Power BI.

The students were asked to share 2 pdf files (First one for Q1 and Q2 and other for Q3 and Q4) to resource person and convener (Mohini Yadav) email ids and instructed to complete the assessment within the 2 hours deadline. Cameras were kept open throughout the 2 hours.

The questions were the following:

Q1. What do you mean by the term "HR Metric"? Perform descriptive statistics and calculate any 10 HR metrics for the data sheets shared.

Q2. With reference to the attached sheet, the HR manager of the company believes that the peers are adversely rating the employees on the performance dimensions. Set-up the required hypothesis to test whether the belief of the HR manager is statistically true.

Q3. Use Power BI to transform (clean) and model the data before creating a two-page report on the variables in 'demographic data' and 'training data' sheets.

Q4. Use Power BI to transform (clean) and model the data before creating a two-page report on the variables in 'demographic data' and 'employee experience data' sheets.

The snapeshot of datasheet:

×	Data sl	heet for final assessment	(1) ~							Mohini Ya	idav MY —	D
Fil	e Hon	ne Insert Draw	Page Layout Form	ulas Data	Review Vie	w Help					Comments	🖻 Share
	aste 🗳	Calibri       B     I       U     ~	→ <u>11</u> → A <sup>*</sup> A <sup>*</sup>		¢5 ~ ≪8 ⊡ ⊡ ⊡		matting ~ Table	atas Cell	y Insert → Delete → Format →		t & Find & Add- er * Select *	_
C	lipboard	For For			nment	Number 🖬	Styles		Cells		ting Add-i	ins
	A	В	С	D	E	F	G	Н		J	K	L
1		any - ABC										
2	Employ	yee Demographic	Data									-
			Source of						Total Work Experience as on March	-	Number of leaves in	
3	S.No.	Employee Code	Recruitment	Plant	Location	Department	Gender	Salary	2022	2022	2021	ABC
4	1	LPSM1	Consultant	Plant 1	New York	Operations	Μ	74827	15	37	5	
5	2	LPSM2	Social Media	Plant 1	New York	Sales	Μ	60313	17	39	10	
6	3	LPSM3	Direct	Plant 1	New York	IT	Μ	77385	5	27	5	
7	4	LPSM4	Consultant	Plant 1	New York	Administration	Μ	86864	4	26	4	
8	5	LPSM5	Direct	Plant 1	New York	Supply Chain	Μ	91679	6	28	3	
9	6	LPSM6	Campus	Plant 1	New York	Supply Chain	Μ	46712	8	30	2	
10	7	LPSM7	Transfer	Plant 1	New York	Sales	Μ	46092	12	34	10	
11	8	LPSM8	Transfer	Plant 1	New York	HR and Personnel	М	98662	8	30	7	
12	9	LPSM9	Transfer	Plant 1	New York	HR and Personnel	Μ	77497	14	36	7	
13	10	LPSM10	Social Media	Plant 1	New York	Sales	М	42566	11	33	6	
		000000			NI N/ I			00454	10	20	^	

×	Data sheet	for final assessmer	nt (1) 🗸					arch							M	ohini Yadav	MY	- 0	$\times$
F	ile <u>Home</u>	Insert Draw	Page Layout	Formula	as Data	Review	View	Help								ſ	⊐ Comm	ents 🖻 🖻 S	Share ~
	Paste	Calibri B I <u>U</u> ∽	• <u>11</u> • Á ⊞ • <u> </u>				ab C♥	Gener		~ 00. 0;→ 0. 00.	Conditional Formatting		s Cell Styles Y	Insert ✓ Σ Delete ✓ Format ✓	Σ •	/ "		Add-ins	
	Clipboard 🖬	F	Font	L2	Alig	gnment	12		Number	I2		Styles		Cells		Editing		Add-ins	~
	А	В	С		D	E		F	G	Н	1	J	K	L	М	N	0	Р	C 4
	Employee ID LPSM1	Number of training offered in year 2021	Number of trainings attended in 2021 5		ssment e (Out of	Training Satisfact Score (C 10)	ion												
3	LPSM2		5	5		7	7												
4	LPSM3		5	1		5	4												
5	LPSM4		5	1	9	9	6												
6	LPSM5		5	4	9	9	5												
7	LPSM6		5	4		7	7												
8	LPSM7		5	1		7	7												
9	LPSM8		5	5	(	5	8												
10	LPSM9		5	4	10	D	9												
	LPSM10		5	3			6												
	LPSM11		5	1	10	5	5												
	LPSM12		5	3			4												
	LPSM13		5	4	1	3	7												
	LPSM14		5	1	9	9	8												
	LPSM15		5	5	1	в	6												
	LPSM16		5	5	10		8												
	LPSM17		5	3		7	7												
19	LPSM18		5	3	9	9	4												
	< >	Demographic	Training dat	a Per	formance F	Rating	Employ	ee Expe	erience Su	irvey	+ :	-	-	_	_	_	-		Þ

#### Day 16: Valedictory Ceremony: - 6th November, Monday

#### Time: 09:30:00 A.M. – 11:30 P.M.

#### Venue: New Seminar Hall, Durgabai Deshmukh Building, SVC

The organizing committee of commerce department of Sri Venkateswara College organized valedictory Ceremony on 6<sup>th</sup> November 2023 in the New Seminar Hall, Durgabai Deshmukh Block of Sri Venkateswara College at 9:30 A.M. to 11:30 P.M. Ms. Mohini Yadav, the convenor of the add-on course anchored the ceremony. The session started with the introduction and welcome address of resource person and chief guest, Dr. Sunil Budhiraja, Principal Dr. K.C Singh, TIC Dr. Mamta Arora, commerce faculty members and participants. Dr. Mamta Arora highlighted about HR Analytics course. Later Dr Mamta Arora, TIC and convenor, briefly explained about the commerce Department, its working and different courses introduced by commerce department such as Digital Marketing, Entrepreneurship, Data Analytics and HR Analytics. After this, the college Principal Dr. K.C Singh addressed the gathering and was very grateful to all for such great initiative for the student's skills development and looking forward for more opportunities like this for students. Next, Dr. Sunil Bhudiraja gave some of his insight about the course and his experience as a resource person. Furthermore, few of his students shared the positive feedback about the HR Analytics and how this course transformed things in their life.

Lastly, certificate and folders were distributed to the organising teaching members, resource person and participants by principal and chief guest. Dr. S. Venkata Kumar, superannuated

teacher from commerce department also shared his thoughts about the course and wish the addon course committee to expand this course to next level in the coming semester. The valedictory ceremony was concluded by vote of thanks by Dr. Neha Singhal and brunch was provided to all with tea and coffee.



(Valedictory invite)



(Ms. Mohini Yadav anchoring the Ceremony) Person)



(Felicitation of Resource



(Dr. Mamta Arora, TIC, gives insight about commerce department)



# (Prof. (Dr.) K.C. Singh, principal, addressing the audience)



(Resource person addressing the crowd)



# (Student sharing his Feedback on

HR Analytics course)





(Distribution of Certificate to teacher members and qualified Students of HR analytics Course)



(Brunch after the Valedictory Ceremony)

(Group Photo with all the teachers, Qualified students and chief guest)

# Attendance of Valedictory Ceremony

		Trumala Tirupati Devastha శ్రీ పేంకటేశ్వర కళాశాల Sri Venkateswara University of Delhi) NAAC Grade A+		
	ATT	ENDANCE SHEET		
TITLE OF THE EVE	NT: VALENDICTORY CER		COURSE - "HP ANAL	VTICS"
			COURSE - HR ANAL	THC5
DATE OF THE EVE	ENT: 6 <sup>TH</sup> NOVEMBER 202	3		
NAME OF THE DE	EPARTMENT/ SOCIETY: 0	EPARTMENT OF CO	MMERCE	
NAME OF THE EV	ENT COORDINATOR: DE	R. MAMTA ARORA &	MRS. MOHINI YADA	'
S.NO.	NAME OF THE	ROLL NO. OF THE	COURSE AND	SIGNATURE
14	STUDENT	STUDENT	YEAR	110
7	Wanas Kanza		BBA andy	DAMAN
2	SIDMARTH	0	BOM (H) TH	Mas .
3	Marin Agarwa	0922002	BCOM(P)	tagen
4.	Tushar Choudhary	0922035	Blom(P)	Turbar.
5.	NELL BATRA	0921172	B. Come (P)	Preck.
6'	Asmita Joshi	0921113	B.com (P)	Brach
7.	Manewani Kee	0921140	B. Comp(P)	Manaener
8	Sudiksha	1221042	BSC(H)	sudille
9.	Kulika Sharma	1221020	BSC(H) Biochem	thorns
10,	Nikita Ghoh	422010	B.Sc(n) Botany	st Ngh
11.	Shambhavi	0923028	B. ComLP)	shambt
12.	Ruvam Dibem	0923103	B.Com (P) 18	Puncin
13.	Govind Kumar	0923107	B.Com(P) 12 Sem.	yound
14.	ANIKET	230110000373	MBA Shorm	Sinte
	Ananya Kapos	2K21/HRM/11	B.A. (VOC) HAM 3	year Anau
15.	Hiters ander	2K21 11Rm 38	BA(VOC) IRM	Free Atite
16.	HARIN MAN		B. A (VOC) IIRM	1219,1 6
	Agusti	2K21/ HRM 01		102 4. 4
16.	Agyulli / Ishika	0121222	B.A. Prog.	The _
14.	Anyushi Jshika Avenika Agaa Shukham Dus	0121222		Burning

	ي عَادَةُ عَادَةُ عَادَةُ عَادَةُ عَادَةُ عَادَةُ عَادَةُ عَادَةُ عَادَةًا عَدَى عَلَيْ عَادَةًا عَادَةًا عَدَى عَادَةًا عَادَةًا عَدَى عَادَةًا عَدَى عَادَةًا عَدى عَادَةًا عَدى عَادَةًا عَدَى عَادَةًا عَدى عَادَةًا عَدى عَادَةًا عَدى عَادَةًا عَدى عَدى عَدى عَدى عَدى عَدى عَدى عَدى	
	NAAC Grade A+	
	ATTENDANCE SHEET	8
ITLE OF THE EV	ENT: VALENDICTORY CEREMONY OF ADD	-ON COURSE - "HR ANALYTICS"
DATE OF THE EV	ENT: 6 <sup>TH</sup> NOVEMBER 2023	
NAME OF THE D	EPARTMENT/ SOCIETY: DEPARTMENT OF	COMMERCE
NAME OF THE EN	VENT COORDINATOR: DR. MAMTA ARORA	& MRS. MOHINI YADAV
		CICAL TUDE
S.NO.	NAME OF THE TEACHER	SIGNATURE
1.	Antima sharma	SIGNATURE
4. 2.	Dr. VINOP KUMAR	
4. 2. 3.	Antima sharma	
3. ₹. 3. 4.	Ontima sharma pr. Vinop Kumak Or Alcha Singhal Aarlich Jak	Ucha Hen
4. 2. 3.	Dr. Nicha Sharma Dr. Vinop Kumar Dr. Nicha Singhal Aarligh Jah Dr. Nechy Kushwaha	
3. ₹. 9. 4.	Ontima Sharma pr. VINOP KUMAR Or Alcha Singhal Aarwith Jak Dr. Nech, Kushwaha Dr. M. Rome Nach	Ucha Hen
3. ₹. 3. 4. 5. 6. 7.	Untima Sharmo pr. VINOP KUMAR Or. Alcha Singhal Aarwith Jah Dr. Nech, Kushwaha Jr. M. Mark Nail Dr. Apita Kaul	Ucha Hen
x. 3 1. 5. € 7. 8	Untima Sharma pr. VINOP KUMAA Ol. Alcha Unghal Aarwich Jak Dr. Nechu Kushwaha 21. M. Aonic Naili Dr. Apta Kaul Arit Singh	Hehen Hene Gricely Misiyat
3. 3. 4. 3. 4. 5. 6. 7. 8. 9.	Untime Sharmo pr. VINOP KUMAR Or Alcha Singhal Aarligh Jah Dr. Nech, Kushwaha Dr. M. Rome Nach Dr. Apita Kaul Arit Singh SUNITA CHABRA	Ucha Hen
x. 3 1. 5. € 7. 8	Untima Uharma pr. VINOP KUMAA Dr. Nicha Unghal Aarwith Jak Dr. Nech, Kushwaha Jr. M. Konk Nail Dr. Apta Kanl Arit Singh SUNITA UMABRA Dr. M. Devendra	Amile chabr 9.6/11/2
x. 3. 7. 8. ₹.	Untime Sharmo pr. VINOP KUMAR Or Alcha Singhal Aarligh Jah Dr. Nech, Kushwaha Dr. M. Rome Nach Dr. Apita Kaul Arit Singh SUNITA CHABRA	Hehen Hene Gricely Misiyat
3. 3. 4. 5. 6. 7. 8. 9. 10	Untima Uharma pr. VINOP KUMAA Dr. Nicha Unghal Aarwith Jak Dr. Nech, Kushwaha Jr. M. Konk Nail Dr. Apta Kanl Arit Singh SUNITA UMABRA Dr. M. Devendra	Amile chabr 9.6/11/2

# **PARTCIPANT DETAILS**

#	Name	Course Name	Sem	Institute	Designation	Gender
1	Aastha Sachdeva	BA Economics honours	5	Sri Venkateswara College, University of Delhi	Student	Female
2	Aayushi	B.A. in Human Resource Management	5	College Of Vocational Studies, University of Delhi	Student	Female
3	Aniket	MBA	1	Atal Bihari Vajpayee School Of Management and Entrepreneurship, JNU,New Delhi	Student	Male
4	Anshika aggarwal	B.Com (Hons)	5	Vivekananda College, University of Delhi	Student	Female
5	Anshika Gupta	BBA	3	Institute of Management and Studies	Student	Female
6	Anshika Neeraj	BBA	3	IMS Noida	Student	Female
7	Asmita Joshi	B.Com.(P)	5	Sri Venkateswara College, University of Delhi	Student	Female
8	Divyam Grover	B.Com (Hons)	3	Sri Guru Gobind Singh College Of Commerce, University of Delhi	Student	Male
9	Govind kumar	B.Com.(P)	1	Sri Venkateswara College, University of Delhi	Student	Male

10	Harshita Milvaniya	B.Com (Hons)	5	Indraprastha College for Women, University of Delhi	Student	Female
11	Hitesh pandey	B.A (Vocational Studies) Human Resource Management	5	College Of Vocational Studies, University of Delhi	Student	Male
12	Ishika	Ba programme, economics and Mathematics	5	Sri Venkateswara College, University of Delhi	Student	Female
13	Khushi Bhupesh	B.Com (Hons)	3	Sri Venkateswara College, University of Delhi	Student	Female
14	Kritika Sharma	B.Sc Hons biochemistry	5	Sri Venkateswara College, University of Delhi	Student	Female
15	Manasvani Koul	B.Com.(P)	5	Sri Venkateswara College, University of Delhi	Student	Female
16	Naman kamra	Bachelor in Business Administration	3	Delhi School of Professional Studies and Research	Student	Male
17	Neel Batra	B.Com.(P)	5	Sri Venkateswara College, University of Delhi	Student	Male
18	Nikita Ghosh	B.Sc (H) Botany	3	Sri Venkateswara College, University of Delhi	Student	Female
19	Paavni Aggarwal	B.Com.(P)	3	Sri Venkateswara College, University of Delhi	Student	Female
20	Poorti Srivastava	B.Com (Hons)	5	Sri Venkateswara College, University of Delhi	Student	Female
21	Ram Gopal Chawla	B.Sc. Statistics (Hons)	1	Sri Venkateswara College, University of Delhi	Student	Male
22	Ruvam Dibom	B.Com.(P)	1	Sri Venkateswara College, University of Delhi	Student	Female
23	Shambhavi	B.Com.(P)	1	Sri Venkateswara College, University of Delhi	Student	Female
24	Shirin Dutt	B.A. Programme (Economics and political science)	5	Sri Venkateswara College, University of Delhi	Student	Female
25	Shubham das	Bsc Life sciences	5	Sri Venkateswara College, University of Delhi	Student	Male
26	Sidharth	B.Com (Hons)	5	Motilal Nehru College, University of Delhi	Student	Male
27	Srishti Saini	B.Com (Hons)	3	Sri Venkateswara College, University of Delhi	Student	Female
28	Sudiksha Uppal	Bsc (H) Biochemistry	5	Sri Venkateswara College, University of Delhi	Student	Female
29	Tushar Choudhary	B.Com.(P)	3	Sri Venkateswara College, University of Delhi	Student	Male
30	Vansh Kukreja	B.Com.(P)	1	Sri Venkateswara College, University of Delhi	Student	Male
31	Zaara Sharma	BA (H) Sociology	3	Sri Venkateswara College, University of Delhi	Student	Female

32	Ishika	B.Com.(P)	1	Sri Venkateswara College, University of Delhi	Student	Female
33	Ananya Kapoor	B.A (Voc) Human Resource Management	5	College Of Vocational Studies, University of Delhi	Student	Female
34	Tanya Agrawal	B.Com.(P)	5	Sri Venkateswara College, University of Delhi	Student	Female
35	Nikhil Singh	BA program (economics+com merce)	1	Shaheed Bhagat Singh College, University of Delhi	Student	Male
36	Dr. Arpita Manchanda	NA	NA	Assistant Professor at Maharaja Agrasen Institute of Management Studies, GGSIPU	Faculty	Female

# **PARTICIPANT ATTENDANCE**

щ	Nerra	Roll	16	-09	17	-09	23-	-09	24	-09	30-	-09	<b>01</b>	-10	07	-10	08-	-10	14	-10	15	-10	21-	-10	22-	-10	28-	-10	29	-10	04-	·11
#	Name	numbe r	1	2	1	2	1	2	1	2	1	2	1	2	1	2	1	2	1	2	1	2	1	2	1	2	1	2	1	2	1	2
1	ISHIKA	HRA/202 3/01	Р	Р	Р	Р	Р	Р	Р	Р	Р	Р	Р	Р	Р	Р	Р	Р	Р	Р	Р	Р	Р	Р	Р	Р	Р	Р	Р	Р	Р	Р
2	TUSHAR CHOUDH ARY	HRA/202 3/02	Р	Р	Р	Р	Р	Р	Р	Р	Р	Р	Р	Р					Р	Р	Р	Р	Р	Р	Р	Р	Р	Р	Р	Р	Р	Р
3	TANYA AGRAW AL	HRA/202 3/03	Р	Р			Р	Р	Р			Р	Р	Р	Р	Р	Р	Р			Р	Р			Р	Р			Р	Р	Р	Р
4	PAAVNI AGGAR WAL	HRA/202 3/04	Р	Р	Р	Р	Р	Р	Р	Р	Р	Р	Р	Р	Р	Р	Р	Р	Р	Р	Р	Р	Р	Р	Р	Р	Р	Р	Р	Р	Р	Р
5	ARPITA MANCH ANDA	HRA/202 3/05	Р	Р			Р	Р					Р	Р															Р	Р		
6	SHIRIN DUTT	HRA/202 3/06	Р	Р	Р	Р	Р	Р	Р	Р	Р	Р	Р	Р	Р	Р	Р	Р	Р	Р	Р	Р	Р	Р	Р	Р	Р	Р	Р	Р	Р	Р
7	NEEL BATRA	HRA/202 3/07	Р	Р	Р	Р			Р	Р			Р	Р			Р	Р	Р	Р	Р	Р	Р	Р	Р	Р	Р	Р	Р	Р	Р	Р
8	ANSHIK A AGGAR WAL	HRA/202 3/08	Р	Р	Р	Р	Р	Р	Р	Р	Р	Р	Р	Р	Р	Р	Р	Р	Р	Р	Р	Р	Р	Р	Р	Р	Р	Р	Р	Р	Р	Р
9	SHAMBH AVI	HRA/202 3/09	Р	Р			Р	Р	Р	Р	Р	Р	Р	Р	Р	Р			Р	Р	Р	Р	Р	Р	Р	Р	Р	Р	Р	Р	Р	Р
10	ANSHIK A NEERAJ	HRA/202 3/10	Р	Р	Р	Р	Р	Р	Р	Р			Р	Р			Р	Р	Р	Р	Р	Р	Р	Р	Р	Р	Р	Р	Р	Р	Р	Р
11	DIVYAM GROVER	HRA/202 3/11	Р	Р	Р	Р			Р	Р	Р	Р	Р	Р	Р	Р	Р	Р	Р	Р	Р	Р	Р	Р	Р	Р	Р	Р	Р	Р	Р	Р
12	VANSH KUKREJ A	HRA/202 3/12	Р	Р			Р	Р			Р	Р																Р	Р			
13	KHUSHI BHUPES H	HRA/202 3/13	Р	Р					Р	Р			Р	Р														Р	Р			
14	SRISHTI SAINI	HRA/202 3/14	Р	Р	Р	Р	Р	Р	Р	Р																				Р	Р	
15	ASMITA JOSHI	HRA/202 3/15	Р	Р	Р	Р	Р	Р	Р	Р	Р	Р	Р	Р	Р	Р	Р	Р	Р	Р	Р	Р	Р	Р	Р	Р	Р	Р	Р	Р	Р	Р
16	KRITIKA SHARMA	HRA/202 3/16	Р	Р	Р	Р			Р	Р			Р	Р	Р	Р			Р	Р	Р	Р	Р	Р	Р	Р	Р	Р	Р	Р	Р	Р
17	MANASV ANI KOUL	HRA/202 3/17	Р	Р	Р	Р	Р	Р	Р	Р	Р	Р	Р	Р			Р	Р	Р	Р	Р	Р	Р	Р	Р	Р	Р	Р	Р	Р	Р	Р
18	GOVIND KUMAR	HRA/202 3/18	Р	Р	Р	Р	Р	Р	Р	Р	Р	Р	Р	Р	Р	Р	Р	Р	Р	Р	Р	Р	Р	Р	Р	Р	Р	Р	Р	Р	Р	Р
19	ANSHIK A GUPTA	HRA/202 3/19	Р	Р	Р	Р	Р	Р	Р	Р	Р	Р	Р	Р	Р	Р			Р	Р	Р	Р	Р	Р	Р	Р	Р	Р	Р	Р	Р	Р

20	POORTI SRIVAST AVA	HRA/202 3/20	Р	Р	Р	Р	Р	Р	Р	Р	Р	Р	Р	Р	Р	Р	Р	Р	Р	Р	Р	Р	Р	Р	Р	Р	Р	Р	Р	Р	Р	Р
21	RAM GOPAL CHAWL A	HRA/202 3/21	Р	Р			Р	Р			Р	Р				Р	Р												Р	Р		
22	RUVAM DIBOM	HRA/202 3/22	Р	Р	Р	Р	Р	Р	Р	Р	Р	Р	Р	Р	Р	Р	Р	Р	Р	Р	Р	Р	Р	Р	Р	Р	Р	Р	Р	Р	Р	Р
23	SUDIKSH A UPPAL	HRA/202 3/23	Р	Р	Р	Р	Р	Р	Р	Р	Р	Р	Р	Р	Р	Р	Р	Р	Р	Р	Р	Р	Р	Р	Р	Р	Р	Р	Р	Р	Р	Р
24	AASTHA SACHDE VA	HRA/202 3/24	Р	Р			Р	Р			Р	Р	Р	Р													Р	Р				
25	ZAARA SHARMA	HRA/202 3/25	Р	Р	Р	Р	Р	Р			Р	Р	Р	Р	Р	Р	Р	Р	Р	Р	Р	Р	Р	Р	Р	Р	Р	Р	Р	Р	Р	Р
26	SHUBHA M DAS	HRA/202 3/26	Р	Р			Р	Р	Р	Р	Р	Р	Р	Р			Р	Р	Р	Р	Р	Р	Р	Р	Р	Р	Р	Р	Р	Р	Р	Р
27	NAMAN KAMRA	HRA/202 3/27	Р	Р	Р	Р	Р	Р	Р	Р			Р	Р	Р	Р	Р	Р	Р	Р	Р	Р	Р	Р	Р	Р	Р	Р	Р	Р	Р	Р
28	SIDHART H	HRA/202 3/28	Р	Р	Р	Р	Р	Р	Р	Р	Р	Р	Р	Р	Р	Р	Р	Р	Р	Р	Р	Р	Р	Р	Р	Р	Р	Р	Р	Р	Р	Р
29	NIKHIL SINGH	HRA/202 3/29	Р	Р	Р	Р	Р	Р																	Р	Р						
30	ANIKET	HRA/202 3/30	Р	Р	Р	Р	Р	Р	Р	Р	Р	Р	Р	Р	Р	Р	Р	Р	Р	Р	Р	Р	Р	Р	Р	Р	Р	Р	Р	Р	Р	Р
31	HARSHIT A MILVANI YA	HRA/202 3/31	Р	Р					Р	Р	Р	Р	Р	Р											Р	Р						
32	AAYUSH I	HRA/202 3/32			Р	Р	Р	Р					Р	Р	Р	Р											Р	Р				
33	HITESH PANDEY	HRA/202 3/33	Р	Р			Р	Р	Р	Р	Р	Р	Р	Р			Р	Р	Р	Р	Р	Р	Р	Р	Р	Р	Р	Р	Р	Р	Р	Р
34	ANANYA KAPOOR	HRA/202 3/34	Р	Р	Р	Р	Р	Р	Р	Р	Р	Р	Р	Р	Р	Р	Р	Р	Р	Р	Р	Р	Р	Р	Р	Р	Р	Р	Р	Р	Р	Р
35	ISHIKA GARG	HRA/202 3/35	Р	Р			Р	Р			Р	Р													Р	Р			Р	Р		
36	NIKITA GOSH	HRA/202 3/36	Р	Р	Р	Р	Р	Р	Р	Р	Р	Р	Р	Р	Р	Р	Р	Р	Р	Р	Р	Р	Р	Р	Р	Р	Р	Р	Р	Р	Р	Р

# PARTICIPANTS ASSESSMENT

S.No	Name	Roll number	Quiz 1 (10 marks)	Quiz 2 (10 marks)	Final Assessment (80 marks)	Whether completion certificate issued
1	ISHIKA	HRA/2023/01	AB	AB	AB	Х
2	TUSHAR CHOUDHARY	HRA/2023/02	8	9	70	~
3	TANYA AGRAWAL	HRA/2023/03	8	7	69	~
4	PAAVNI AGGARWAL	HRA/2023/04	6	10	71	~
5	ARPITA MANCHANDA	HRA/2023/05	AB	AB	AB	Х
6	SHIRIN DUTT	HRA/2023/06	6	4	65	~
7	NEEL BATRA	HRA/2023/07	9	10	74	~
8	ANSHIKA AGGARWAL	HRA/2023/08	7	6	65	~
9	SHAMBHAVI	HRA/2023/09	9	7	68	~
10	ANSHIKA NEERAJ	HRA/2023/10	AB	AB	65	~
11	DIVYAM GROVER	HRA/2023/11	6	0	65	~
12	VANSH KUKREJA	HRA/2023/12	AB	AB	AB	Х
13	KHUSHI BHUPESH	HRA/2023/13	AB	AB	AB	Х
14	SRISHTI SAINI	HRA/2023/14	AB	AB	AB	Х

15	ASMITA JOSHI	HRA/2023/15	8	8	68	✓
16	KRITIKA SHARMA	HRA/2023/16	5	8	65	✓
17	MANASVANI KOUL	HRA/2023/17	7	8	68	✓
18	GOVIND KUMAR	HRA/2023/18	10	AB	69	✓
19	ANSHIKA GUPTA	HRA/2023/19	8	9	70	✓
20	POORTI SRIVASTAVA	HRA/2023/20	8	9	70	~
21	RAM GOPAL CHAWLA	HRA/2023/21	AB	AB	AB	Х
22	RUVAM DIBOM	HRA/2023/22	8	9	70	✓
23	SUDIKSHA UPPAL	HRA/2023/23	8	9	70	~
24	AASTHA SACHDEVA	HRA/2023/24	3	0	AB	Х
25	ZAARA SHARMA	HRA/2023/25	7	6	65	~
26	SHUBHAM DAS	HRA/2023/26	8	8	70	~
27	NAMAN KAMRA	HRA/2023/27	9	10	72	~
28	SIDHARTH	HRA/2023/28	10	0	68	~
29	NIKHIL SINGH	HRA/2023/29	4	AB	AB	Х
30	ANIKET	HRA/2023/30	6	8	65	~
31	HARSHITA MILVANIYA	HRA/2023/31	AB	AB	AB	Х
32	AAYUSHI BINDAL	HRA/2023/32	7	6	65	$\checkmark$
33	HITESH PANDEY	HRA/2023/33	9	10	70	$\checkmark$
34	ANANYA KAPOOR	HRA/2023/34	8	7	70	✓
35	ISHIKA GARG	HRA/2023/35	7	2	69	~
36	NIKITA GOSH	HRA/2023/36	6	8	68	$\checkmark$

#### **CERTIFICATE FORMAT**



#### **FEEDBACK ANALYSIS**

# Link: https://forms.gle/5Z7xcLEd8gZt1hEcA

# Add-on feedback form

Dear Students!!!

We are pleased that you have spent your valuable time in pursuing Add-on course on "HR Analytics" organized by Department of Commerce, SVC, University of Delhi. We shall be thankful, if you can spare some of your time to fill up this feedback form and give us your valuable suggestions for further improvement of our offering.

Email \*

Short answer text

Name of the Student \*

Short answer text

Contact Number \*

Short answer text

	Name of the Course	(B.A./B.COM/B.SC)	*
--	--------------------	-------------------	---

Short answer text

Name of the Parent Institution ( College Name)  $^{\star}$ 

Short answer text

::: Teaching and learning process in the Add-on was *
Excellent
O Very Good
◯ Good
🔿 Fair
O Poor

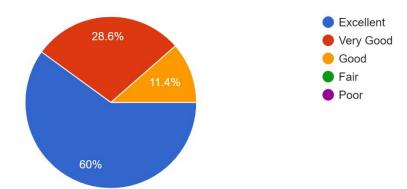
Content covered by resources persons was *
C Excellent
O Very Good
Good
🔿 Fair
O Poor
Duration of the course was *
Sufficient
O Insufficient

Timing of the classes *
C Excellent
O Very Good
Good
🔘 Fair
O Poor
Grievance Redressal *
Grievance Redressal *
Grievance Redressal *
Grievance Redressal * <ul> <li>Excellent</li> <li>Very Good</li> </ul>

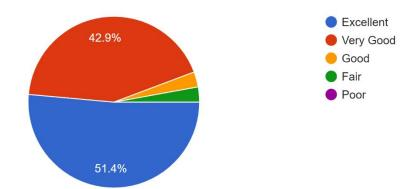
Involvement of Teachers *
C Excellent
O Very Good
Good
🔿 Fair
O Poor
Overall course rating that you would like to give *
C Excellent
O Very good
Good
🔿 Fair
O Poor
Any Suggestion *
Short answer text

# Analysis

Teaching and learning process in the Add-on was 35 responses

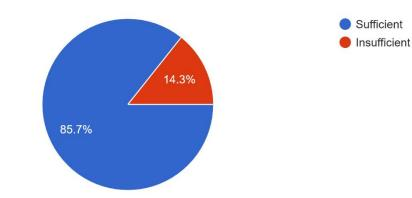


Content covered by resources persons was 35 responses

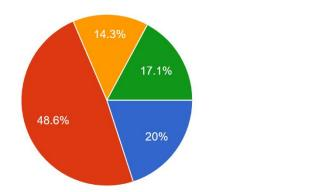


# Duration of the course was

35 responses



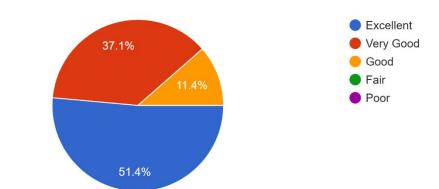
# Timing of the classes 35 responses





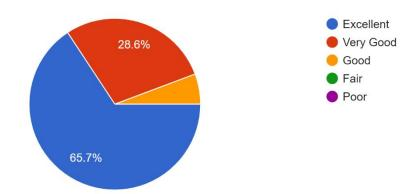
## **Grievance Redressal**

35 responses

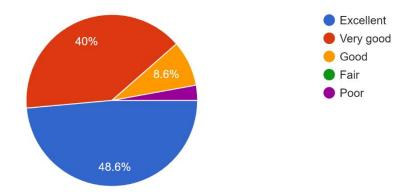


# Involvement of Teachers

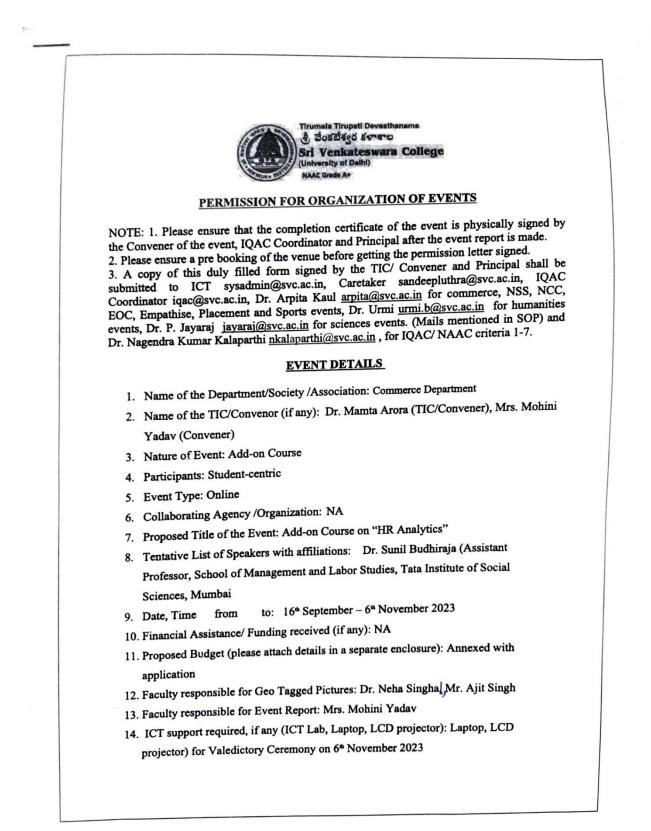
35 responses



Overall course rating that you would like to give 35 responses



#### **NOTICE & PERMISSION**



- 15. Caretaker support required (tables, chairs, public addressing system, sanitation, manpower assistance): Lamp
- 16. Room requirement (Seminar/ any other) New Seminar Hall, Durgabai Deshmukh Block for Valedictory Ceremony on 6th November 2023

Mohini 23 Mamla Ansa 17/8/23 17/ Name & Signature of TIC/Convenor

C. Seula Bassy Signature of Principal

Date: 17 8 2023

Date: 17/8/2023

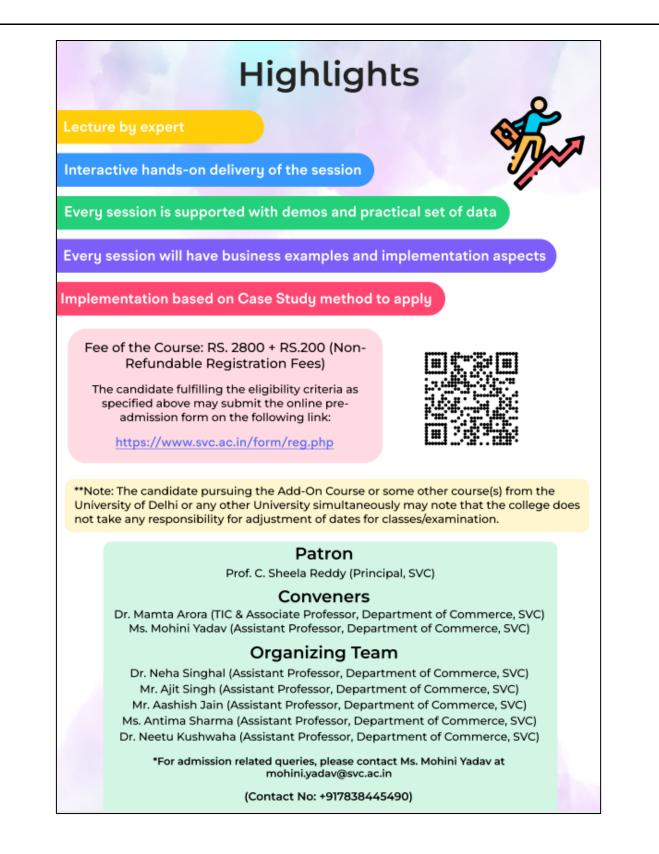
SRI VENKATESWA	RA COLLEGE
(University of	
Benito Juarez Road, Dhaula	
Convener: Dr. Mamta Arora and Ms. N	Iohini Yadav
Course Duration: Fee Structure: Rs. 3,000/- (including refundable) Eligibility: Under-graduate students of a participants will be on first come first bas on the assessment. For registration : Mr. Askiss Highlights of the Add-on Course > Interactive hands-on delive > Every session is supported data > Every session will have but	ng Rs. 200 for registration, non- all streams are eligible. Selection of the asis. Certificates shall be awarded based h. For billing : Mr. Moint
For Admission related queries, please contact Dr. Mamta Arora +91 9811222984 TIC/Course Convener Manda Arma 1718/23 Principal C Maradagy 1718/23	Mrs. Mohini Yadav +91 7838445490 Course Convener

#### POSTER

Link on college website: <u>http://svc.ac.in/SVC\_MAIN/Notice/Notice2023/Add-on%20course%20HR%20Analytics.pdf</u>



68



# EVENT COMPLETION CERTIFICATE



Tirumala Tirupati Devasthanams శ్రీ వేంకటేశ్వర కళాశాల Sri Venkateswara College (University of Delhi) NAAC Grade Af

# CERTIFICATE

This is to certify that <u>Add-on course on HR Analytics</u> was successfully conducted from <u>Sep 16, 2023 – Nov 6, 2023</u> by <u>Add-on course Committee</u>, <u>Department of Commerce</u> in the <u>Online</u> mode and its event report has been submitted to IQAC for records.

Nohim

**Event In-Charge** 

W.

1QAC Coordinator Coordinator, IQAC Sri Venkateswara College (University of Delhi) Dhaula Kuan, New Delhi-110021

Principal PRINCIPAL (Acting) Sri Venkateswara College (University of Delhi) Dhaula Kuan, New Delhi-110021